

## **EXPERIENCE A-DEC 500**

### *New thinking, new possibilities.*

Everything you've come to appreciate about the A-dec 500 dental chair, is now available with a new delivery. Enabled with **A-dec+** and an updatable software platform, the A-dec 500 Pro delivery system supports your dental team with a new level of connection.

 INTELLIGENT CONTROL Intuitive, connected equipment is consistent and predictable.
CONNECTIVITY A-dec<sup>+</sup> paired with a software-based platform brings technological flexibility to your practice.
FLEXIBLE INTEGRATION Integrating new clinical capabilities with the existing platform keeps equipment relevant. **OPTIMAL ACCESS** Get in close and comfortably position everything you need within reach. **SUPERIOR CARE** Comfort and stability add up to a superior patient experience.

INTRO A-dec 500 family





## [01] EXPERIENCE INTELLIGENT CONTROL

## *Predictable and intuitive.*

It's that feeling you get each time you greet a new patient, knowing that your equipment is updated and consistent—yet still so intuitive. It's as if you're not keeping up with technology; it's keeping up with you.

## **DYNAMIC SIMPLICITY**





### *Intuitive by design.*

With an advanced responsive surface and 7" durable glass screen, the Dynamic Screen 7 (DS7) offers a simplified interface that displays only the information you need for the procedure at hand—so you can focus on your patients.

#### **ADAPTABLE CHAIR PRESETS**

Icons reflect actual chair positions, so you can confidently reposition your patients.

#### **CAPACITIVE TOUCHSCREEN**

Scrolling options let gloved hands precisely navigate the interface.

### **CONFIGURABLE PRESETS**

Activity-specific memory buttons allow you to define up to four presets per function, with a single touch.

### PSI CUSTOMIZATION

Drive air pressure display enables precise handpiece setup.

### **PROCEDURAL TIMERS**

Customizable timers in your field of vision help maximize awareness during time-sensitive procedures.





#### MULTI-USER SETTINGS

Programmable settings are available for multiple users.

#### **DEVICE & SYSTEM VISIBILITY**

Gain insight and configuration options for your equipment, from viewing connectivity and alerts to setting alarms.

#### LOCALIZED LANGUAGES

Customize the interface with your preferred language.

#### SOFTWARE UPDATES

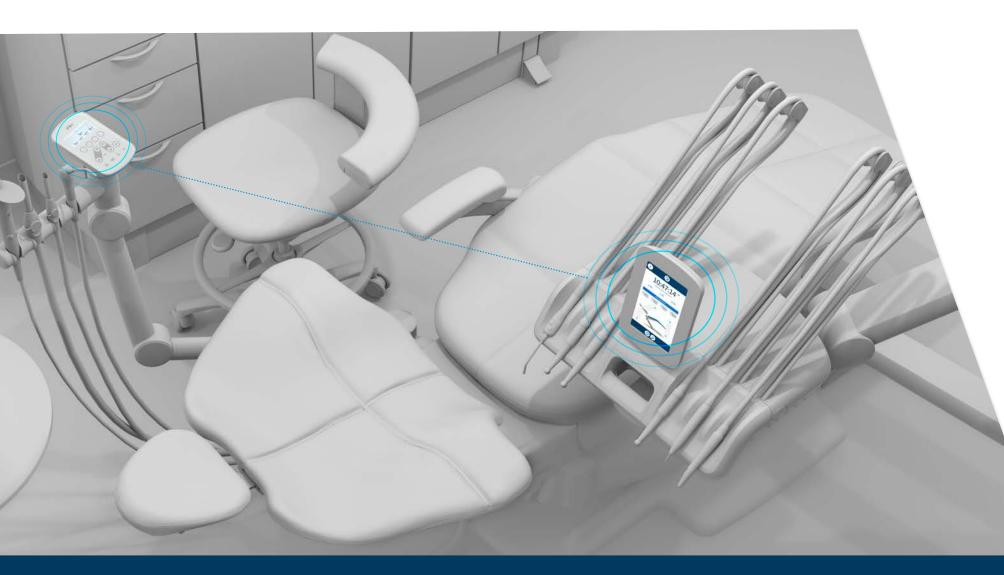
As technology becomes more intelligent, software update notifications enable your A-dec equipment to evolve.



### THERE'S SO MUCH MORE TO SEE

Technology is always evolving, and so are we. Take a tour to see what's here—and what's new.

# PAIRED AND CONNECTED



You know those detail-oriented, articulate assistants who can always predict your next move? Pairing the doctor's Dynamic Screen 7 (DS7) and assistant's control pad (CP5) connect the whole team.



### Always on the same page.

### CUSTOMIZABLE SETTINGS

Personalize your settings for the way you work.

### **COMMAND CONFIRMATION**

Visual and audible command confirmation offers confidence and assurance as you work, with both proactive alerts and reactive signals that confirm your inputs and requests.



#### **CAPACITIVE TOUCH SCREEN**

Advanced responsive keys and impact-resistant glass surface are easy to program—and disinfect.

### LED INDICATOR

Intuitive indicator lights help guide you through usage and settings.





## [02] EXPERIENCE CONNECTIVITY

0)

### Forward-thinking design.

A software-based platform paired with A-dec+ brings technological flexibility to your practice. So your equipment is relevant—and you're ready—for whatever lies ahead.

## **CENTRALIZED VISIBILITY**





### Manage increased demands.

With an updateable software platform, the A-dec 500 Pro delivery helps you work more efficiently and predictably for the life of your practice. As your requirements grow, you'll have the digital foundation in place to manage increased demands and evolve your practice.

CONVENIENT UPDATES Once you register on the A-dec<sup>+</sup> app, new product features and enhancements will be available via software updates. So you can keep equipment up to date with just a click.
CENTRALIZED ANALYTICS The A-dec<sup>+</sup> dashboard offers insight into the daily use and long-term performance of your equipment.
OPTIMAL UTILIZATION Asset management helps you make better operational and purchasing decisions.

## A-dec<sup>+</sup>

### MANAGE REMOTELY VIA THE A-dec<sup>+</sup> MOBILE APP

Download the A-dec<sup>+</sup> app on the App Store or Google Play, and register A-dec equipment through your Apple<sup>®</sup> or Android<sup>™</sup> device.

Explore how your equipment can grow with you.





# [03] EXPERIENCE FLEXIBLE INTEGRATION

### Ready for anything.

A-dec products are engineered to last, but technology is ever-changing. The ability to integrate new clinical capabilities with the existing platform means your equipment can keep up with you—and your future practice.

# **SKILLFUL MOVEMENTS**

• •

8.38:08

### Embrace new capabilities.

We diligently work to ensure that the A-dec 500 Pro delivery system integrates with most clinical devices. And even down the road, a software update will allow you to integrate the instruments you choose, without replacing the hardware. Go ahead and embrace new capabilities. It's your choice.







Quick Access Chair Controls

6 6 6 6 Kei ki

.

A Reciprocating Endodontic

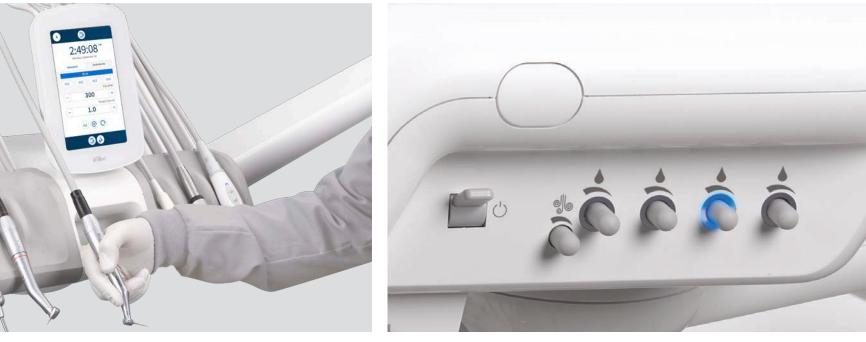


**PRESET FLUSH TIMERS** Four programmable options help automate waterline maintenance flush between patients. Just pull all of the handpieces away from the delivery to activate the flush screen, and start the process with a touch of a button.

**CONFIGURABLE TOOLS** One-touch memory preset lets you program and save your preferred tool settings.

**RECIPROCATING ENDODONTIC** Highly configurable interface lets you effortlessly switch between general restorative and endodontic functions.

**CUSTOMIZABLE PLACEMENT** With six adjustable positions on the control head, you can integrate select clinical devices from manufacturers including KaVo®, Acteon<sup>®</sup>, NSK<sup>®</sup>, Dentsply Sirona<sup>®</sup>, and A-dec handpieces and motors.



Corresponding Water Coolant Lights



0 0 10:47:14 10 10 10 10


00

# [04] EXPERIENCE OPTIMAL ACCESS

### *Perfect proximity.*

Everything you need is easy to position and comfortably within reach. Close in to your patient, your posture is healthy, your view is clear, and your reach is minimal. It's amazing how time flies when you're comfortable.

# **EFFORTLESS ADJUSTMENTS**



It's true. You can activate, deactivate, position and place your instruments without looking away from your procedure, and without a conscious thought. We've worked hard to keep the equipment and technology simple and predictive to maintain your confidence in front of patients.

**OPTIMAL ACCESS** A-dec 500 family

### *The freedom to focus.*

## **POSITIONING WITHOUT COMPROMISE**

#### A-der's

**PERFECT POSITION HEADREST** 

Access angles can make the

difference between a long day

adjusts with one hand at the press of a lever, so you can always achieve an optimal back and headrest allow you to work in a comfortable position—legs under your patient, elbows at your side.

THIN FLEXIBLE BACK



A-dec 500 family

#### **EXTENDED REACH TUBING**

Longer, lighter instrument tubing reduces in-procedure resistance and fatigue. (Available on the A-dec Continental®)

### **EASY-VIEW TOUCHSCREEN TILT**

The 7" (178 mm) screen tilts for less glare and optimal visibility. Additional arm rotation on the Traditional and 532 Pro deliveries make it even easier on the eyes.

### **REMOVABLE TRAY HOLDERS**

10

Two-piece design creates an adjustable flat surface for trays and tubs. Optimize space with a small, standard or large size.

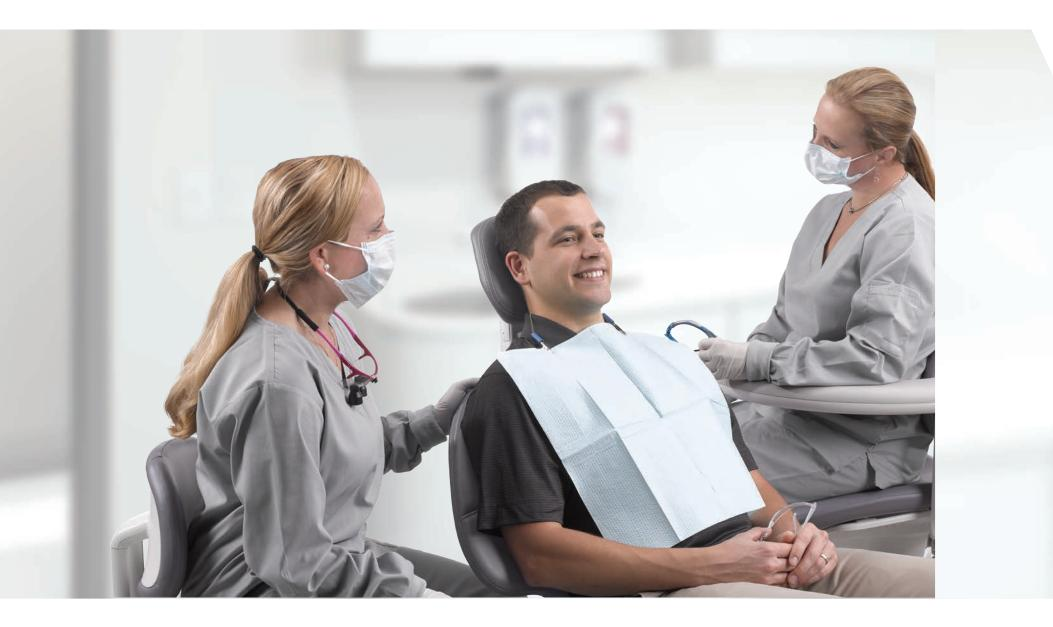


## [05] SUPERIOR CARE

## Sleek, yet supportive.

Gentle, supportive comfort puts your patients at ease for a positive experience that sets you apart.

# **CONSISTENT COMFORT**



DUAI patie THIN

SUPERIOR CARE A-dec 500 family

### Whole body support.

Is comfort a feeling or a science? It's both. By reducing pressure points and streamlining support through scientific pressure mapping, A-dec 500 ensures patient comfort during procedures. And when your patient is relaxed, so are you.

**DUAL-ARTICULATING GLIDING HEADREST** Adjust to your patient for consistent support.

**THIN BACKREST** There is a purpose behind the flexible but sturdy back. The stingray shape reflects the anatomy of the patient's body, offering full support while leaving you space to move in close.

**SECURE ARMRESTS** Multi-position armrests solidly support patients when they need it, and move out of the way when they don't.

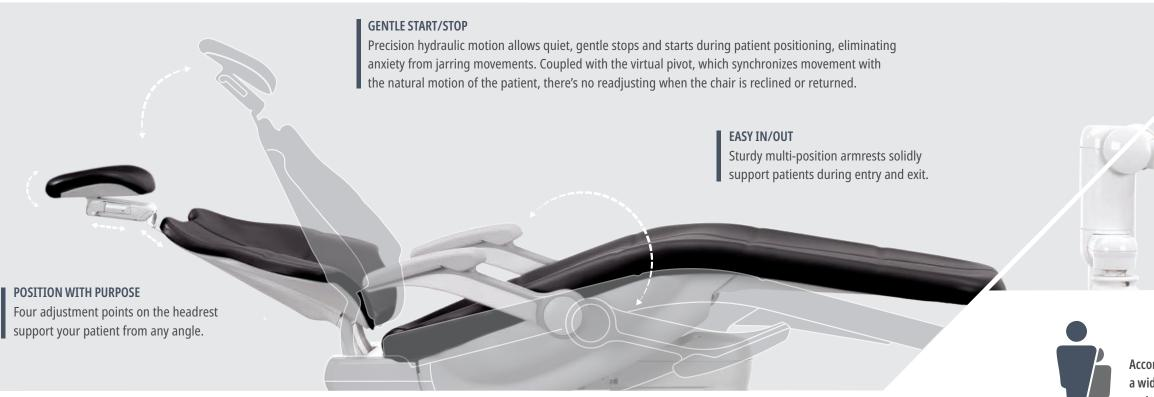
**TOEBOARD TILT** When the chair reclines, the toeboard imperceptibly raises a full 9" (229 mm) for a gentle cradling effect. All your patient feels is relaxed.



# **ATTENTIVE DESIGN**

#### **INSTANT COMFORT**

Getting comfortable in the chair isn't the patient's responsibility. It's ours. So we designed it to support your patient's entire body from the moment they sit down.



SUPERIOR CARE A-dec 500 family

### **BETTER VIEWING**

In-plane switching (IPS) screen technology allows clear viewing from extended angles. So even if the screen is optimized for the doctor, the assistant can easily see and monitor from a side angle.



### BALANCED STABILITY

Handpiece arms balance tubing weight so you can smoothly and effortlessly move handpieces without tugging or wrist fatigue.

### FLEXIBLE TUBING

Sturdy, lightweight tubing retains integrity for easy cleaning over time.



### **RIGID STRUCTURE**

Solid structure reduces movement-related vibrations for you and your patient.

Accommodates a wide range of patient sizes



Weight capacity up to 500 pounds (227 kg)



Centrally located ambidextrous delivery system handle and touchscreen



# [06] MAKE IT YOURS

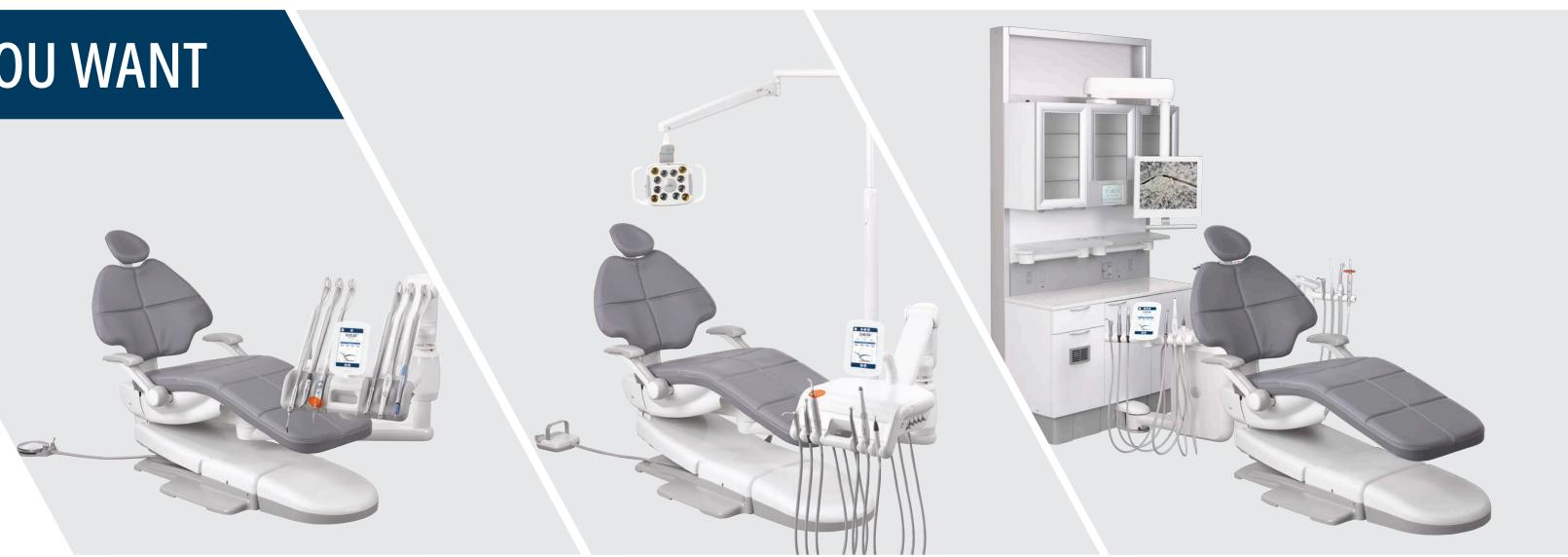
### Tailored individuality.

Color and style, delivery options, foot controls and instruments. You deserve to work your way, right down to the last stitch. At A-dec, we believe in choice.

## WORK THE WAY YOU WANT

## *Delivery options for the way you practice.*

There are three factors to consider: you, your dental team, and your patients. A-dec gives you options to choose a setup that works the way you do, while offering comfort and reassurance for your patients. Isn't that what we all want?



ALL-AROUND ERGONOMIC COMFORT A-dec 533pro Continental delivery, disc foot control. **INTEGRATED AND STREAMLINED** A-dec 532pro Traditional delivery, lever foot control, 572L LED light. OUT OF SIGHT, OUT OF MIND A-dec 541pro 12 o'clock delivery, A-dec Inspire<sup>®</sup> 591 treatment console.

# **FLEXIBLE OPTIONS**



MAKE IT YOURS A-dec 500 family

Assistant's Holders

### We believe in choice.

Since no two doctors are exactly the same, our equipment options let you customize the most efficient setup for you and your team.



# YOUR COLOR, YOUR WAY

Sewn upholstery



skv

cyan

fuchsia



Formed upholstery



MAKE IT YOURS A-dec 500 family



## SPECIFICATIONS AND DETAILS

Use these chair, delivery system and assistant's arm specifications to help determine what best suits you and your team. For the full line of package options, from LED lights to monitor mount specifications, see your A-dec representative or the A-dec equipment catalog.

A-dec 511 Dental Chair		
Base height range	Low point: 13.5" (343 mm), High point: 31.5" (800 mm)	
Backrest	Ultra-thin 1.25" (32 mm) flexible backrest* (*based on formed upholstery)	
Headrest	Dual-articulating gliding headrest, lever release	
Armrests	2-position armrests	
Chair swivel	60° (30° each side of center)	
Power supply	300-watt	
Chair control	Doctor's touchscreen/Assistant's touchpad or optional foot switch	
Lift system	Soft start/stop hydraulic drive	
Mount style	Radius® left/right	
Upholstery options	Sewn or formed	
UL load rating	UL rated to 500 lb (227 kg) maximum patient load (load rating is based on UL requirement of 4X (2000 lb/907 kg) overload static testing)	

Models Control pad Timed flush Left/right conversion Handpiece holder posit Software updatable Intraoral light source Arm system Mount options Time display Vaporizer

**Delivery Systems** 

Assistant's Instruments

Integration

Air/water syringe

User interface

Vacuum instruments

Vacuum tubing

Positioning

Mount location

	500 Radius		500 12 0'Clock	
	A-dec 532pro Traditional   A-dec 533pro Continental	A-dec 532 Traditional   A-dec 533 Continental	A-dec 541pro 12 o'clock duo	A-dec 541 12 o'clock duo
	Pro	Standard	Pro	Standard
	DS7	Deluxe Plus	DS7	Deluxe Plus
	Yes	No	Yes	No
ı	Yes	Yes	Yes	Yes
sitions	Traditional and Continental - 5 + syringe	Traditional and Continental - 5 + syringe	Traditional - 5 + syringe	Traditional - 4 + syringe
	Yes	No	Yes	No
9	Quad-volt	Quad-volt	Quad-volt	Quad-volt
	Positive positioning, balanced flexarm with air brake	Positive positioning, balanced flexarm with air brake	Manual height adjustment	Manual height adjustment
	A-dec 511	A-dec 511	Preference Collection <sup>®</sup> , A-dec Inspire <sup>®</sup> , stand-alone	Preference Collection, A-dec Inspire, stand-alone
	Yes	No	Yes	No
	Yes	No	Yes	No
	15' (4.5 m) USB 2.0 cable / up to 6 control modules   optional: Powered USB hub	15' (4.5 m) USB 2.0 cable / up to 6 control modules   optional: Powered USB hub	15' (4.5 m) USB 2.0 cable / up to 5 control modules   optional: Powered USB hub	15' (4.5 m) USB 2.0 cable / up to 5 control modules   optional: Powered USB hub

	551sta Assistant's	541sta 12 O'Clock Duo	545sta 12 O'Clock Assistant's
	Standard	Standard	Standard
	Quick-disconnect (QD) syringe   optional: warm water QD syringe	QD syringe   optional: warm water QD syringe	QD syringe   optional: warm water QD syringe
	CP5	CP5	CP5
;	1 x saliva ejector (SE) 1 x high volume evacuation (HVE)   optional: second HVE	1 x saliva ejector (SE) 1 x high volume evacuation (HVE)   optional: second HVE	1 x saliva ejector (SE) 1 x high volume evacuation (HVE)   optional: second HVE
	EasyFlex™	EasyFlex	EasyFlex
	Horizontal adjustment   optional: Horizontal and vertical adjustments	Manual vertical adjustment	Manual vertical adjustment
	Chair mount	Cabinet or floor mount	Cabinet or floor mount

# CONNECT TO WHAT'S NEXT

a - d e c . c o m / 5 0 0


#### **A-dec Headquarters**

2601 Crestview Drive Newberg, Oregon 97132 USA P: 1.800.547.1883 within USA/CAN P: +1.503.538.7478 outside USA/CAN F: +1.503.538.0276 a-dec.com

Other Locations:

a dec

A-dec Nashville Experience Center A-dec Australia A-dec China A-dec United Kingdom



At A-dec, our focus is on making dentistry better—which includes superior customer service along with superior dental products. Your A-dec 500 equipment is backed by a five-year warranty, and a lifetime of customer support. We'll be here today, tomorrow, and well into the future. That's our commitment to you.



Any colors and products shown may vary and are subject to change without notice. Contact your authorized A-dec dealer for the most current product information. All trademarks in this document are subject to the trademark rights of A-dec, its affiliates, and their collective suppliers in the United States and foreign countries.

©2023 A-dec Inc. All rights reserved. 85.0850.00/06-23/9k /BB/Rev D

